


MONTHLY MEMBERSHIP PROGRESS REPORT

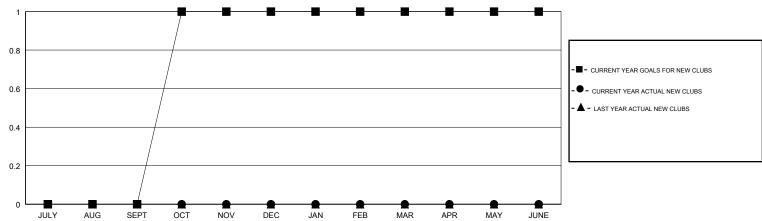
District 22 A

Results as of: 04/30/2019

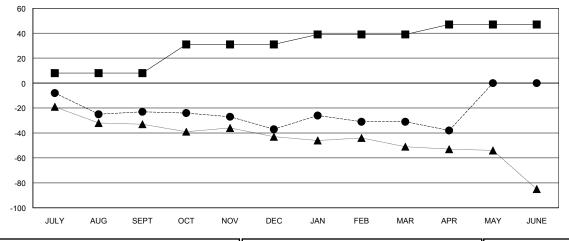


Clubs RESULTS FOR 2018-2019				Members RESULTS FOR 2018-2019			
JULY/AUG/SEPT	0	0	0	JULY/AUG/SEPT	8	12	32
OCT/NOV/DEC	1	0	0	OCT/NOV/DEC	23	9	22
JAN/FEB/MAR	0	0	0	JAN/FEB/MAR	8	25	13
APR/MAY/JUNE	0	0	1	APR/MAY/JUNE	8	9	14

GOALS AND ACTUAL NEW CLUBS CUMULATIVE







-■- MEMBER GROWTH NET GOAL	
- ● - MEMBER GROWTH ACTUAL	
- ▲ - LAST YEAR MEMBERSHIP ACTUAL	

DROPPED CLUBS: 1	
DROPPED MEMBERS	
DECEASED	12
CLUB CANCELLED	6
OTHER	63
TOTAL	81

17 CLUBS OF 28 ADDED 1 OR MORE	GENDER DISTRIBUTION	
NEW MEMBERS	MALE	478
	FEMALE	256
	Women Percentag	je Fiscal Year 0

NEW MEMBERS	MALE FEMALE Women Percentage Fis	478 (65.12%) 256 (34.88%) cal Year Goal: 2%	
CLICK HERE FOR CUMULATIVE	TOTAL FAMILY UNIT MEM	MBERS	142
MEMBERSHIP DATA	FAMILY MEMBERS PAYIN	G HALF	73